


WORSHIP SOLUTIONS APPLICATION GUIDE





MEDIUM SYSTEM SOLUTIONS

While small ministrires can thrive with portable or compact sound gear, houses of worship that fill 2,000-5,000 square feet and support 250-750 members require a more dedicated, comprehensive sound reinforcement solution.



MGP32X

This system combines a 32-channel analog mixer with Yamaha DZR Series powered speakers and the DXSXLF powered subwoofer. The mixer offers simple, analog-style control of sophisticated functions, making it easy to achieve professional-quality results. The speakers and subwoofer deliver best-in-class SPL performance, sophisticated DSP processing, and unrivaled bass reproduction.



TF5/QL1/CL1

The mixing console is the heart of any live sound system and Yamaha is a leader in the field. Yamaha TF, QL and CL digital mixers offer all-in-one mixing, processing and routing capabilities and unique features tailored to medium-sized venues. Their abundance of audio shaping controls gives sound engineers both creative freedom and absolute precision. In these bundles, each console is matched with complementary speakers and subwoofers to produce inspiring sound throughout your worship space.

M G P M E D I U M A N A L O G P A S Y S T E M S



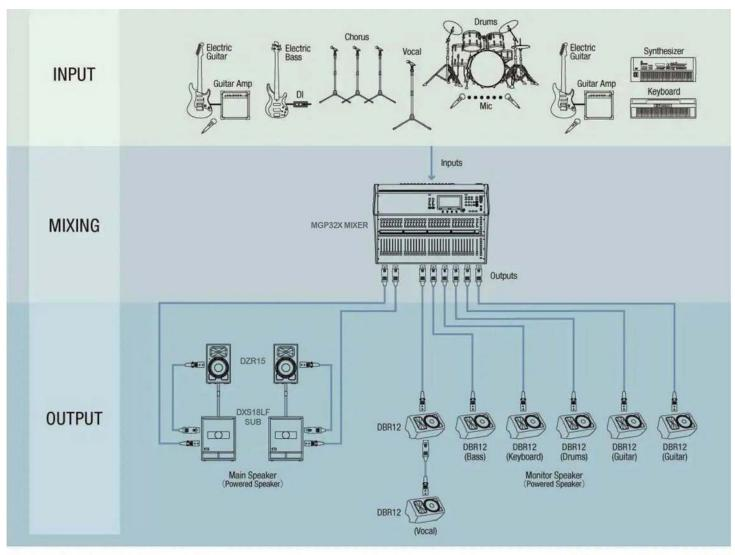
R E C O M M E N D E D P A S Y S T E M S

	MGP32X
Audience Size	≤750
Powered Mixer	No
Mixing Channels	32
Power Output	Passive
Powered Speaker	DZR15
Powered Subwoofer	DXS18XLF
Stage Monitor	DBR12
Microphone	Line 6 XD-V55

Recommended Accessories	Recommended Musical Instruments
Analog Snake	Pacifica Series Electric Guitar
Microphone Cables	FG Series Acoustic Guitar
Microphone Stands	Line 6 Spider Series Guitar Amp
Instrument and Monitor Cables	Line 6 HX Stomp Effects Pedal Board
Direct Boxes for Instruments	BB Series Electric Bass
Speaker Stands	Stage Custom Series Acoustic Drums
AC Extension Cables	DTX Series Electronic Drums
AC Power Strips	MODX 8 Synthesizer
Rolling Case for Carrying and Storing Accessories	CP88 Stage Keyboard

SYSTEM EXAMPLES

MGP Series PA System





DIGITAL SOLUTION MEDIUM PA SYSTEMS



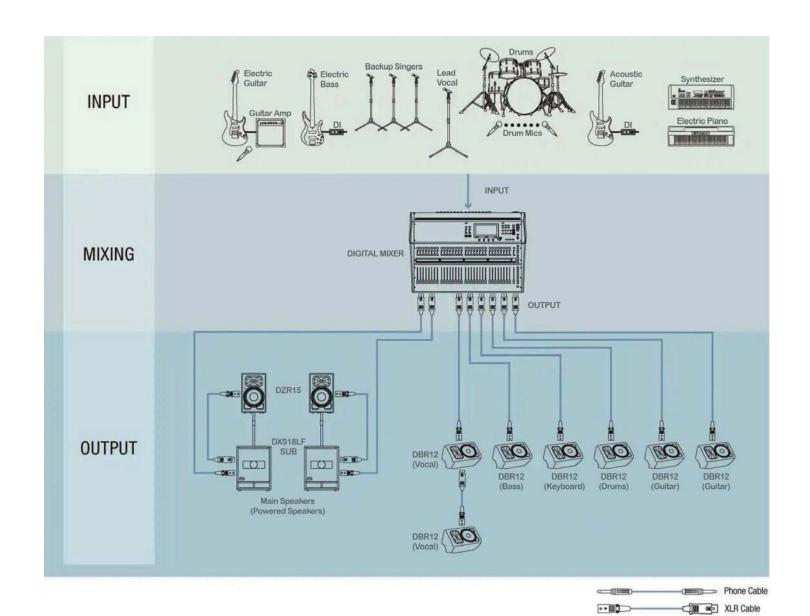
R E C O M M E N D E D P A S Y S T E M S

	TF5	QL1	CL5
Audience Size	≤750	≤750	≤750
Powered Mixer	No	No	No
Mixing Channels	32	32	48
Power Output	N/A	N/A	N/A
Powered Speaker	DZR15	DZR15	DZR15
Powered Subwoofer	DXS18XLF	DXS18XLF	DXS18XLF
Stage Monitor	DBR12	DBR12	DBR12
Microphone	Line 6 XD-V35	Line 6 XD-V55	Line 6 XD-V55

Recommended Accessories	Recommended Musical Instruments	
TIO 1608 Digital Snake	Pacifica Series Electric Guitar	
Microphone Cables	FG Series Acoustic Guitar	
Microphone Stands	Line 6 Spider Series Guitar Amp	
Instrument and Monitor Cables	Line 6 HX Stomp Effects Pedal Board	
Direct Boxes for Instruments	BB Series Electric Bass	
Speaker Stands	Stage Custom Series Acoustic Drums	
AC Extension Cables	DTX Series Electronic Drums	
AC Power Strips	MODX 8 Synthesizer	
Rolling Case for Carrying and Storing Accessories	CP88 Stage Keyboard	

SYSTEM EXAMPLES

Digital PA System



INFORMATION FOR THE INTEGRATOR

The System You Want

- · Do you want a completely new sound system or do you want to expand your current system?
- · What components from your current system will you continue to use?
- · What are the specifications for these components?

Your Building

- · How big is your sanctuary (height/width/length)?
- · How many people are seated during any given service?
- Do you have large windows in the sanctuary?
- Are your floors covered in carpet, tile, or concrete?
- · What are the dimensions of your stage/pulpit?
- What type of ceiling do you have drop, tile, open?
- Does your ceiling have exposed wooden beams or metal I-beams?
- Do you want to put speakers on the floor or hang them from the ceiling?
- · Where is the sound booth located in the space?
- Is there crawl space under your stage?
- Do you have a snake already in place?
- Do you need sound systems in other locations?

Inputs and Outputs

- · List all the instruments and vocals in your worship band
- Do you use floor monitors or IEM's (in-ear monitors)?
- · Do you need to send an audio signal to other rooms?
- Do you livestream services or intend to?
- · Do you record services?

The Future

- Do you see your congregation growing in two to three years? By how much?
- · Will your worship band expand?
- Will you need to add sound systems for other areas or applications?

SYSTEM CHECKLIST: IMPORTANT INFO

□ Crawl Space

New Sound System			
Just Adding Components			
Wish List		Existing Components List	
Room Dimensions		Congregation Size	
Height/Width/Length		Average Attendance Per Service	
Sound Booth Location		Estimate: 2 Years Estimate: 3 Years	
Building Features	Worship Band	Vocals Quantity	
Large Windows	Acoustic Guitar	Lead	
Drop Ceiling	Electric Guitar	Backup	
Wooden Beams	Bass Guitar	Announce	
Ceiling-Mount Speakers	Acoustic Piano	Pastor	
Floor-Mount Speakers	Electric Piano		
Carpet	Synthesizer	Additional Needs	
Concrete / Tile Floor	Organ	☐ Livestream Service ☐ Record Service	
Open Ceiling	Acoustic Drums	Livesticani ocivice — intecora ocivice	
Steel Beams	Electric Drums	☐ Additional Campus Sound Systems Required	
Exposed Beams	Horns		
Existing Snake	Strings		
•	•		

INTEGRATORS: CHOOSING ONE

Check Their Track Record

System integrators may list prominent venues without disclosing what they did for those clients, so dig deep. Check their references carefully. Look for a company with a long history in the house of worship market and a large list of successful installations.

Watch For Over Promises

Sales managers are in the business of selling, not building sound systems, so they sometimes make promises their companies cannot fulfill. Make sure the people you talk with understand your requirements, demonstrate experience with similar projects, and employ a qualified staff that will run your project. If you get a much lower bid than expected, find out why it's so inexpensive and explore the implications.

Make Sure They Understand Local Standards and Codes

You need to see system integrators' code libraries and learn how they manage projects, so, contact their references. Find out what methodologies they use and if they can guarantee that the staff they mobilize are certified and experienced in those methodologies. Also, learn who each integrator partners with, since no one can do it alone.

Check Your Comfort Factor

Besides their reliability and capability, choose an integrator who makes you feel comfortable, who understands your needs, and who has experience with similar clients.

Review Their Team

Focus on the knowledge, techniques and skills of the integrators' team. Make sure the staff that will work on your project has full knowledge of system engineering, as well as sufficient experience to handle your needs. While it's easy for a large system integrator to claim their expertise, the only thing that matters to you is that the expertise finds its way onto your premises. An impressive list of resources is no good to you if they're all busy on other accounts.

Sometimes, integrators need to look outside the ranks of their staff for certain projects. Make sure they can source, integrate, and manage additional capabilities as needed to satisfy your end-to-end requirements.

Make Sure They Have House of Worship Experience

Integrators who work regularly in the house of worship market stay current on new equipment and systems. Take the time to assess the strengths and weaknesses of any integrator you consider to ensure that they're capable of delivering the people you require, who in turn will deliver the system you desire.

Examine Your Own Team

Can you, as the customer, allocate the right resources to work with an integrator on a day-to-day basis? Your people will need to operate in the new world that the system integrator helps to create, so ensure you assign capable, knowledgeable people from the beginning.

Review Their Project Management Capability

Project management is vital to the success of your job. A system integrator needs to carefully balance resources, strategic priorities and other elements to ensure your venture progresses smoothly, stays on budget and finishes on time.

Ask Questions

Choosing a system integrator is the hardest and easily most overlooked part of any project but it's vital that you take your time and do it right. So ask them about the types and sizes of projects they've done. Get details about the duration of similar jobs, whether your budget is sufficient for your needs, and more. Don't be afraid to say, "I don't understand, please explain." The integrator you choose can make you a hero in your house of worship or take you down a path you don't want to go.

CONTACT US: IMPORTANT INFO

Please visit our worship-dedicated website to learn more:

www.yamahaworship.com

For product information:

usa.yamaha.com/products

Yamaha dealer locator:

www.yamaha.com/paragon/dealerlocator

Address:

Yamaha Corporation of America 6600 Orangethorpe Ave Buena Park, CA 90620 (714) 522-9000

Product Support:

Digital Pianos, Keyboards, Guitars, Drums, Live Sound and Music Production

(714) 522-9000 Option 3

Acoustic, Silent and Disklavier Pianos

(714) 522-9000

Audio & Visual

(714) 522-9105

Steinberg

(844) 358-4022

Professional Audio

(866) 211-9366